

LYNX POWER 3



SPECIFICATIONS

• The Lynx Power 3 (LP3) maintains efficient AC Emergency Power to operate all elevators, providing superior dependability and security to commercial/industrial enivornments in a small footprint.

POWER RATING

• 5 kVA - 80 kVA output uses the latest DSP/PWM technology to provide the most advanced performance and reliability features.

PROTECTION

- Provides overload, surge and undercurrent protection using DSP/PWM technology and DSPM Watchdog Software to protect system performance and reliability.
- Surge protection against load surges as defined in ANSI/IEEE C62.45 category A and B.

INPUT

208, 240, 480 VAC input 60Hz

OUTPUT

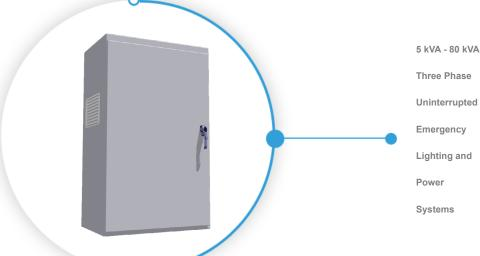
• 208, 240, 480 is ≥92% efficient at 100% linear load

BATTERIES

- 10 Minutes Standard (Consult Factory for 90 minutes or greater).
- Sealed, maintenance-free, lead calcium (AGM) batteries.
- 10-Year prorated warranty.
- DSP/PWM Smart Battery Monitoring System is TEM-PERATURE COMPENSATED maintaining maximum runtime and battery life.
- Microprocessor controlled recharge and DSP/PWM overcharge protection standard.

CODES

- UL 924, UL 1778, meets NFPA 101, NFPA 70, NEC and OSHA standards
- Cities of Chicago, Los Angeles and New York approved
- Complies with the Buy American Act





REGEN POWER

Lynx Power is designed to convert regenerated power from the elevator
to recharge the battery during a power outage. Lynx Power operates in
stand-by mode when utility power is available allowing the regenerative
elevated power to be absorbed into the building emulating normal utility
operating conditions.

DIAGNOSTICS AND MAINTENANCE

- DSP/PWM technology and DSPM Watchdog Software provides complete self diagnostic capabilities and LED Monitoring.
- Informative advanced Display and Alarms keep you in control of your emergency lighting environment 24/7.
- Automatically performs periodic self-tests ensuring a safely lighted environment prior to an emergency.
- Single point of testing instead of multiple testing points with battery packs.

NEMA3 CABINET

- Modular design enables flexible installation
- Forced air cooling for maximum reliability
- Systems up to 12 KW are self contained; larger systems require external battery cabinet(s)

INSTALLATION

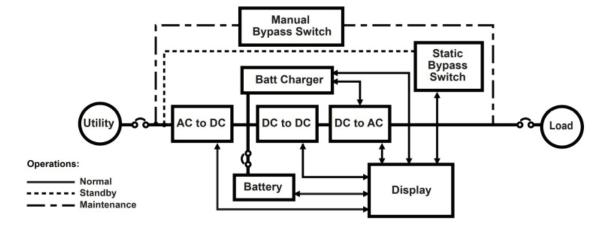
- Modular design and small footprint allow easy installation in electrical closet or other convenient locations
- Phone assisted factory start-up standard for all systems
- Extended warranty available

SPECIAL APPLICATIONS

- DSPM offers numerous optional devices to meet unusual or difficult application parameters.
- ECM Environmental Circuit Module allows fixtures and lamps
 on the emergency circuit(s) to be operated by normal switching
 and/or dimming devices in NON-emergency conditions.

WARRANTY

- 1-Year full warranty on system electronics
- System 1-year on-site warranty labor with DSPM phone assisted start-up
- 5-Year powertrain warranty
- Maintenance contracts available
- Battery warranty 1-year with 9-years pro-rated





Lynx Power 3	Power Rating	UPS Cabinet (@ 10min Runtime)			Battery Cabinet (@ 10min Runtime)				Combined Weight	British Thermal Unit	Battery Type	Voltage(VAC)	Input/Output Protection	Safety Approvals
	kVA/kW	w	н	D	No.	W	н	D	(lbs)	BTU	.,,,,	Input / Output		, ippiorais
LP3	3	42"	71"	32"						816				
	3.4	42"	71"	32"	N/A				TBD	924.8		208VAC or 408VAC (Consult Factory for Others)	Circuit Breaker Standard	UL924 UL1778 NFPA101 NFPA70 (NEC)
	3.8	42"	71"	32"						1033.6				
	4	42"	71"	32"						1088				
	4.2	42"	71"	32"						1142.4				
	4.5	42"	71"	32"						1224				
	4.7	42"	71"	32"						1278.4				
	5.25	42"	71"	32"						1428				
	6	42"	71"	32"						1632				
	7	42"	71"	32"						1904				
	8	42"	71"	32"						2 176				
	10	42"	71"	32"						2720	Sealed			
	12	42"	71"	32"						3264	Lead Acid (SLA)			
	12.5	42"	71"	32"						3400				
	14	42"	71"	32"						3808				
	16	50"	71"	32"						4352				
	18	50"	71"	32"						4896				
	20	50"	71"	32"						5440				
	21	50"	71"	32"						5712				
	24	42"	71"	32"	1	42"	71"	22.5"]	6S28				
	30	42"	71"	32"	1	42"	71"	22.5"]	8160				
	40	50"	71"	32"	1	42"	71"	22.5"		10880				
	50	50"	71"	32"	1	50"	71"	32"		13600				
	60	50"	71"	32"	Consult Factory					16320				i l
	80	50"	71"	32"						21760				

The Lynx Power 3 provides the simplicity and reliability that is critical when providing an alternative source of power to any environment. Easy installation ... "simplicity"...connect the LP3 to the emergency circuit(s) and everything is backed up..."reliability"...during a power outage. LP3 will simply continue to operate at "full elevation operation." DSPM Watchdog© software keeps your environment safe while self-diagnostics help maintain equipment to a high standard. Superior surge suppression assures the highest quality of power being delivered to all loads all time. Equipment, elevator, and lamp life are maximized.

We sincerely hope you never experience a real emergency, but if you do, you deserve the security, safety and peace of mind that the Lynx Power 3 DSPM ensures.

ORDERING INFORMATION

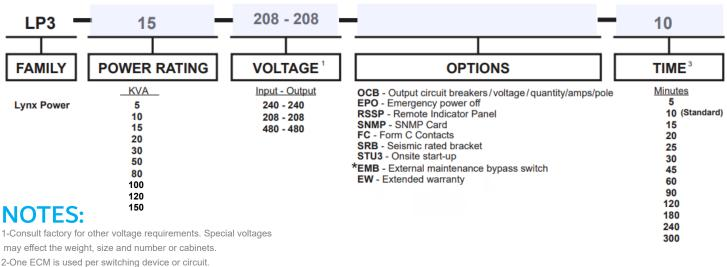
Choose the bold face catalog nomenclature that best suites your needs.

Write them on the appropriate line. Order accessories as separate catalog number.

LP3 - 15 - 208 - 208 10 (minutes of KVA backup. Consult Factory for 90 minutes or greater)

Description of example:

(15KVA, 208 Voltage In, 208 Voltage Out, 10 minutes)



3-Consult factory for other run times.

*EMB cannot be used with OCB.

Specifications subject to change without notice.



439 S. Stoddard Avenue San Bernardino. CA 92401